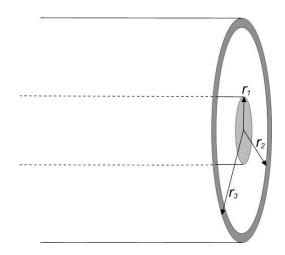
Question 1. (Marks 15)

The figure shows a cross-section through a long, straight, wire with radius r_1 and charge per unit length λ . Co-axial with the wire is a hollow metal cylinder with internal radius r_2 , external radius r_3 , and a net charge per unit length 2λ . Use Gauss's law and appropriate Gaussian surfaces to find:



- (a) where the charges are distributed, and the charge per unit length on each surface,
- (b) the electric field at a distance $r < r_1$ from the axis,
- (c) the electric field at a distance $r_1 < r < r_2$ from the axis,
- (d) the electric field at a distance $r_2 < r < r_3$ from the axis,
- (e) the electric field at a distance $r > r_3$ from the axis, and finally
- (f) plot the electric field as a function of radius from the axis, from r = 0 to $r > r_3$.

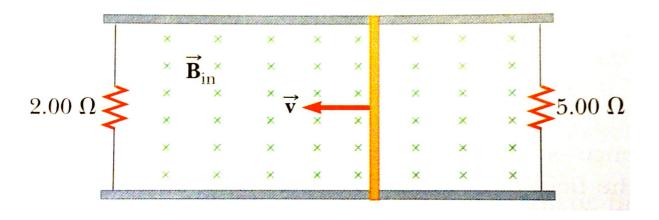
Question 2. [Marks 15]

Suppose you have two 3000 F capacitors (initially uncharged) and a 120 V battery.

- (a) Calculate the total energy stored in both capacitors if they are connected in *series* across the battery. Draw a schematic diagram showing how the capacitors are connected to the battery.
- (b) Calculate the total energy stored in both capacitors if they are connected in *parallel* across the battery. Draw a schematic diagram showing how the capacitors are connected to the battery.
- (c) Now, charge both capacitors to 120 V, then join their two +ve terminals together, and then connect their free -ve terminals across the battery. Draw a schematic diagram showing how the capacitors are connected to the battery, and the voltages on all the components *just prior* to the final connection being made. After the final connection is made, the capacitors will be in series with the battery, and current will flow until a new equilibrium is reached. Calculate the final voltage across each capacitor, and the total energy stored in both capacitors.

Question 3. [Marks 15]

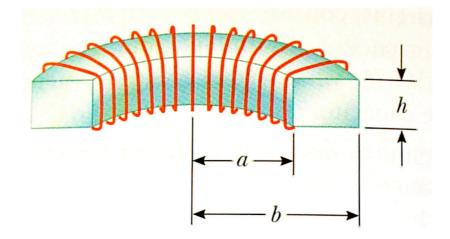
A conducting rod of length $\ell=0.50$ m is free to slide on two parallel conducting rails as shown in the figure. Two resistors are connected across the rails as shown. A constant magnetic field $B_{in}=0.85$ T is directed perpendicularly into the page as shown. The conducting rod moves to the left at a constant velocity v=4.0 m/s due to the action of an external force.



- (a) Calculate the current flow in each resistor.
- (b) Find the total power dissipated in the two resistors.
- (c) Find the magnitude and direction of the applied external force that is required to maintain the velocity of the conducting rod.

Question 4. [Marks 15]

A toroid consisting of N turns of wire, wound with a rectangular cross section as shown in the figure (note: the toroid itself forms a complete circle, the figure is a cutaway view).



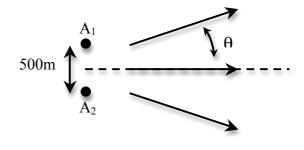
- (a) By drawing an appropriate amperian loop, use Ampere's Law to derive an expression for the magnetic field B at any point within the toroid (i.e., a < r < b and within the height h, where r is the radial distance from the axis).
- (b) Now find the total magnetic flux passing through the toroid (i.e., through the rectangular area $h \times (b-a)$).
- (c) From these two results, derive an expression for the inductance of the toroid.

Question 5. (Marks 22)

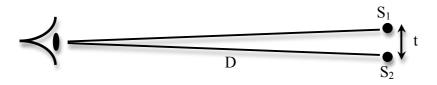
- (a) Consider a laser that emits sinusoidal electromagnetic (EM) waves that travel in the negative x-direction. Suppose that EM waves of wavelength $\lambda = 10,600$ nm are emitted from the laser into vacuum with **E** field parallel to the z-axis; the **E** field amplitude is 1.5×10^6 Vm⁻¹. Write vector equations for **E** and **B** as a function of time and position. (12 marks)
- (b) In a CD ROM drive, light from a semiconductor diode laser having wavelength $\lambda = 780$ nm travels a distance 125 nm in a polycarbonate layer. Polycarbonate is a transparent medium of refractive index 1.58. Calculate,
 - (i) the optical path length (2 marks)
 - (ii) the wavelength of the light in the transparent medium (3 marks)
 - (iii) the phase difference after travelling the distance 125nm with respect to light travelling the same distance in free space. (5 marks)

Question 6. (Marks 18)

(a) A pair of antennas, A_1 and A_2 , spaced 500 m apart, broadcast a radio signal at a frequency 1200 kHz. The signals broadcast from the antennas are of equal power and in phase. Calculate the angular directions θ in which the resultant intensity in the radiation pattern is greatest. [Note: θ can range from 0 to 2π radians] (8 marks)

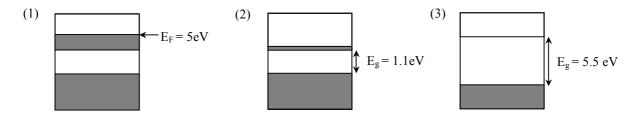


(b) A pair of closely spaced light sources S_1 and S_2 separated by distance t, are viewed by the eye. The sources emit light with wavelength λ =550nm. The eye is D metres from the light sources, as shown schematically below. Assuming diffraction limited resolution, determine the minimum spacing t for which S_1 and S_2 may be clearly resolved as two separate sources if D = 1200 m. The diameter of the pupil of the eye may be taken to be 3mm. (10 marks)



Question 7 (Marks 20)

- (a) A sodium atom emits a photon of wavelength 589.0 nm (energy 2.105 eV) in a transition from an excited state to the ground state. The atom remains in the excited state for an average 'lifetime' $\tau = 0.16$ ns before the transition to the ground state. Calculate,
 - (i) the uncertainty in the energy of the excited state (4 marks),
 - (ii) the width (i.e. the spread in wavelength) of the line in the observed spectrum associated with this transition. (5 marks)
- (b) Three materials have the energy band structures shown schematically in the diagram below representing, (1) a metal, (2) an n-type doped semiconductor and (3) an insulator. The shaded areas indicate occupied (by electrons) energy ranges.



- (i) For the metal shown in (1), find the Fermi velocity and the thermal velocity of the electrons at 300K. (4 marks)
- (ii) Find the wavelength of EM radiation that will cause a sharp increase in the electrical conductivity of material (2). (2 marks)
- (iii) Comment on the expected electrical conductivity of materials (1) and (2) at very low temperatures, as the temperature tends towards 0K, giving your reasons. (5 marks)